**MASSEY FERGUSON** 



# Power Train; clutch parts, pto parts, pinion shafts, ...



All parts are aftermarket replacement parts and are not manufactured by the O.E.M. The original equipment part numbers are for reference only. Prices subject to change without notice. Not responsible for misprints.


#### MISC

### **MASSEY FERGUSON**

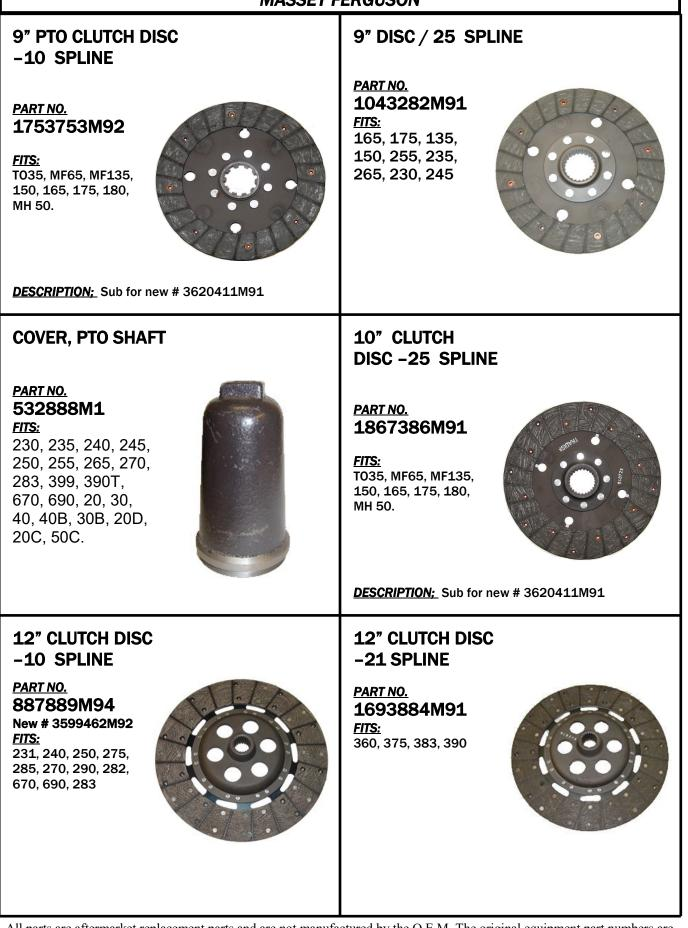
#### NEW CLUTCH COVER ASSEMBLIES for MASSEY FERGUSON TRACTORS



	PART #	SIZE	SPLINES	SPRINGS	FITS TRACTORS
I	526666M91	11"	10 SPLINE	6 SPRING	35, 50, 135, 150
I	526665M91	11"	10 SPLINE	9 SPRING	165
I	526664M91	11"	10 SPLINE	12 SPRING	175, 180
I	532319M91	11"	25 SPLINE	6 SPRINGS	135, 150, 230, 235, 245, MF20
I	532320M91	11"	25 SPLINE	9 SPRINGS	165, 235, 245, 255
I	3599463M91	12"	25 SPLINE	6 SPRINGS	240 (SN UP TO A20286), 250,
I	3599464M91	12"	25 SPLINE	9 SPRINGS	360, 362, 375



#### **MASSEY FERGUSON**

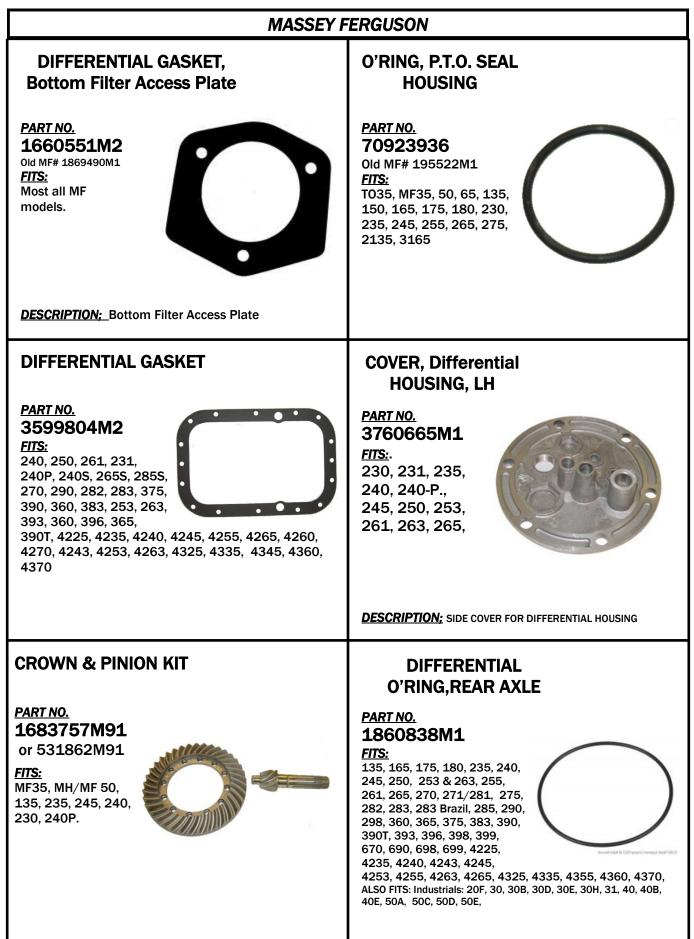


MASSEY FERGUSON	
	PTO PINION SHAFT
	PART NO.         1860009M91         906919M91         FITS:         20, 135, 135UK,         150, 165,         165UK, 175,         175UK         DESCRIPTION: 17 Teeth, 10 spline 8 SPEED
PTO PINION SHAFT	OIL SEAL, PTO SHAFT
PART NO.         1671704M91         1671705M1         Display         PITS:         20D, 20E, 231,         240P, 240, 250,         282, 283,         283UK, 290,         360, 365, 375,         383, 390, 390T    Description: 16 Teeth, 25 spline 8 SPEED	PART NO.         1077452M1         195506M1         1860325M1 <i>FITS:</i> T035, MF35, 40, 50,         65, 135, 150, 165, 175, 180,         230, 235, 245, 255, 265, 275, 285, 203,         205, 302, 304,2135, 3165, 2200, 20, 30,         31, 40, 202 Work Bull         DESCRIPTION; PTO Seal
SEAL RING	TAILWHEEL HUB
PART NO. <b>186198M1</b> FITS:         MF30, 35, 50, 60,         65, 85, 88, 90         Super, FE35,         FE135         Early, MF 135, 150, 165, 175, 235, 245,         255, 265, 275, 285, 110 & 1130,         1500/1800, 1105/1135, 1150, 1155,         1505, 1805	(Old Style Hub uses bearing cups & cones.) PART#: BH1311 FITS: 4:00X8 Tail Wheel
Seal ring for PTO pinion shaft. 2 Required per shaft. Dimensions: 2"0.D. x 3/32"	Description: 4 BOLT, 5" BOLT CIRCLE

MASSEY FERGUSON		
PTO PINION SHAFT	PTO PINION SHAFT	
PART NO.         516499M93         1808810M2         FITS:         MF 1080,         1085 Early         Production	PART NO.         516500 or         1808811M2         FITS:         MF 285, 1080,         1085 Late         Production	
DESCRIPTION; 23 Teeth / 10 Spline	<u>DESCRIPTION;</u> 23 Teeth / 25 spline	
PTO PINION SHAFT	PTO PINION SHAFT	
<u>PART NO.</u> 1868528M92	PART NO. 191500M92	
FITS:         165, 135, 150,         255, 265, 275,         235, 245, 270,         282, 30, 20, 40,         20C, 50C, 40B,         50D	FITS: MF 35, 50, 65, 135, 165, 175, Ind. 30, 31, 3165	
DESCRIPTION; 17 Teeth, 25 spline	<u>DESCRIPTION;</u> 19 teeth / 10 spline	
PTO SHAFT	INPUT SHAFT	
PART NO.         3613207M91         Old MF# 1660288M91 <u>FITS:</u> 230, 245, 255, 265,         275, 240, 250, 270,         290, 282, 283, 231,         240-P., 261, 240-S,         265-S, 285-S,         271/281, 253 / 263,         375, 390, 360, 383	PART NO.         516523M92         189396M91         FITS: 35, 50, 65,         135, 150, 165, 175,         180, 230, 235, 245,         1080, 1085, 255,         265, 275, 285, 202,         203, 204, 205, 20,         2135, 20C, 30B,         40B, 20D, 30E, 40E, 30, 31, 40, 3165	

MASSEY F	ERGUSON
	PTO SHIFT LEVER, EXTRA LONG 14" PART NO. 1672622M94 <u>FITS:</u> Can replace short levers on live PTO tractors. Also fits 240, 240S, 235, 250, 270, 282, 283
COUPLING , 3 -13/16" PART NO. 1680189M1 FITS: 240, 250, 255, 265, 275, 285, 270, 290, 298, 375, 390, 398. CHECK LENGTH BEFORE ORDERING.	COVER, Transmission Case (bottom) <u>PART NO.</u> 520478M1 <u>FITS:</u> T035, MF35, 65, 135, 150, 165, 175, 180, 235, 245, 250, 271/281, 360, 1100, 1130, 265-S, 285-S
COUPLER, 3-13/16"	PTO OIL SEAL
PART NO.         1871924M1         FITS:         MF35, 50, 135,         150, 230, 235,         240, 245, 265,         275, 231, T035,         360, 362, 365	PART NO.         B34216M1         FITS: 230, 231, 235, 240, 240P., 240S., 231S/241S, 245, 250, 255, 261, 265, 270, 275, 282, 283, 285, 290, 298, 2655/2855, 271/281, 253/263, 360, 375, 383, 390, 398, 399, 431, 461, 670, 690, 698, 699, 1080, 1085, 3050, 3060, 3070, 3090, 3065, 3125, 3095, 3120, 3140, 6140,

MASSEY FERGUSON		
	REAR AXLE RETAINER HUB	
	PART NO.         183256M92         183255M2         FITS:         T035, MF35, MF/         MH 50, MF 135,         150, 230, 235,         245, 231, 240,         240-P., 240-S	
DIFFERENTIAL BEARING	REAR AXLE INNER SEAL	
PART NO. 191250M1 FITS: DIFFERENTIAL IN MOST MF TRACTORS	PART NO.         195678M1         FITS:         MF 35, 35 Turf,         Utility, & Govt.,         T035, MF50,         MH50, MF85, 88,         90 Super, MF135,         MF150, 202 &         204 WorkBull,         2135	
DESCRIPTION:		
PART NO.         897038M91         Old# 881297 or         897037M92         FITS:         135, 150, 230,         245, 240, 240-         P., 240-S., 231,         2135, 3165	FORK, Differential Lock PART NO. <b>190968M1</b> <i>FITS:</i> 230, 231, 240, 240-P., 235, 245, MF50, 35, 135, 150, 2135	



MASSEY F	ERGUSON
DIFFERENTIAL PINION PART NO. 2746322M1 Old MF# 897725 M1 FITS: MOST MF TRACTORS 10 TEETH	14th PLANETARY GEARPART NO. 885518M1FITS: MOST MF TRACTORS
WASHER (STEEL), for DIFFERENTIAL PART NO. 897726M1 FITS: DIFFERENTIAL IN MOST MF TRACTORS	
PART NO.         1872274M1 <u>FITS:</u> 165, 175, 240, 245,         250, 255, 261, 265,         270, 275, 282, 283,         290, 2655/2855,         360, 365, 375, 383,         390, 30, 40, 40B,         30B, 30D, 20F, 40E	COUPLER, Differential Lock PART NO. 897036M1 <u>FITS:</u> 135, 150, 230, 235, 245, 240, 240-P., 231, 240-S
DESCRIPTION; PTO Drive, 32 Teeth, used with live PTO	

MASSEY F	ERGUSON
BOLT & NUT, Differential Ring Gear PART NO. 825776+nut FITS: Used on most MF Tractors	SHOE GUIDE, Differential Lock         PART NO.         190980M1         FITS:         35, 50, 135,         230, 235, 245,         240, 240-P.,         231, 2135
DESCRIPTION; 15/32" x 1-3/16"	SPRING for gear shifterPART NO. 192007M1FITS: Most MF Tractors
SPRING SEAT, for spring under shifter <u>PART NO.</u> 1861024M1 Old # 180583M1 <u>FITS:</u> T030, T020, TE20, T035, MF65, MF50, MF275, MF265, 230, 255, 35, 135, 150, 165, 175, 2135, 3165, 20, 40, 50	LEVER, Differential Lock <u>PART NO.</u> <b>1871783M1</b> <u>FITS:</u> 235, 240, 245, 250, 255, 265, 275, 282, 253, 263